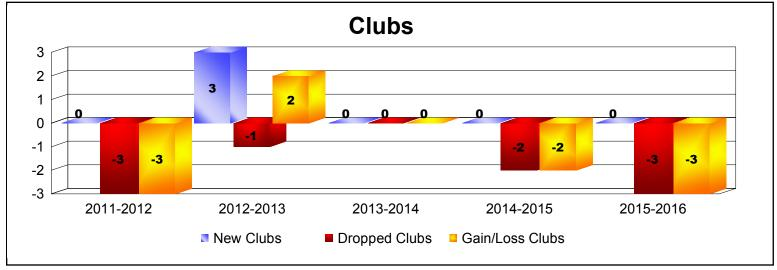
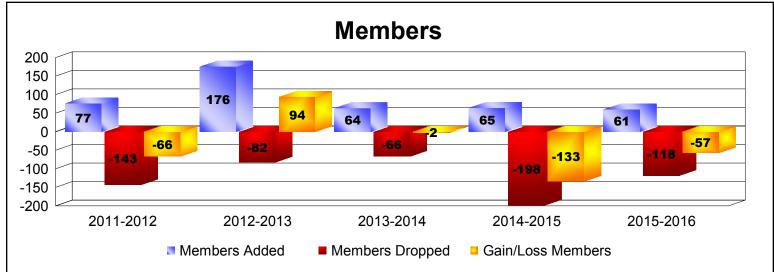
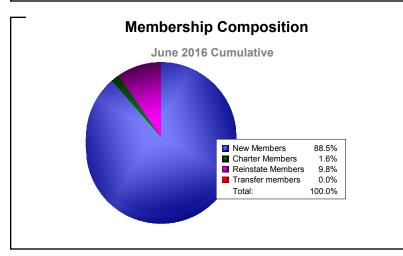
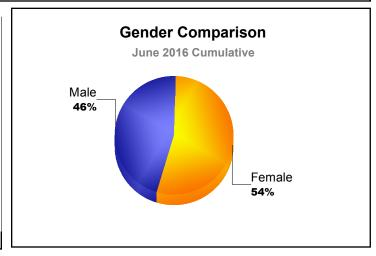
District 128 As of June 2016 Cumulative

Year	New Clubs	Dropped Clubs	Gain/ Loss Clubs	New Members	Charter Members	Reinstate Members	Transfer Members	Total Member Added	Total Members Dropped	Gain/ Loss Members
2011-2012	0	-3	-3	48	0	29	0	77	-143	-66
2012-2013	3	-1	2	55	93	27	1	176	-82	94
2013-2014	0	0	0	58	4	0	2	64	-66	-2
2014-2015	0	-2	-2	41	11	12	1	65	-198	-133
2015-2016	0	-3	-3	54	1	6	0	61	-118	-57
Average	1	-2	-1	51	22	15	1	89	-121	-33









MBR0065 Page 1 of 1 9/15/2016 10:45:36AM